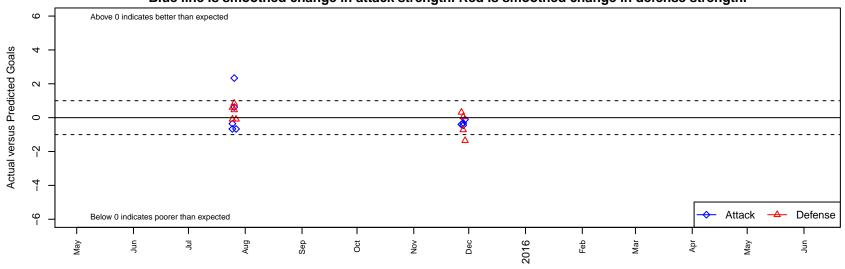
Bay Oaks SC Roadrunners B98

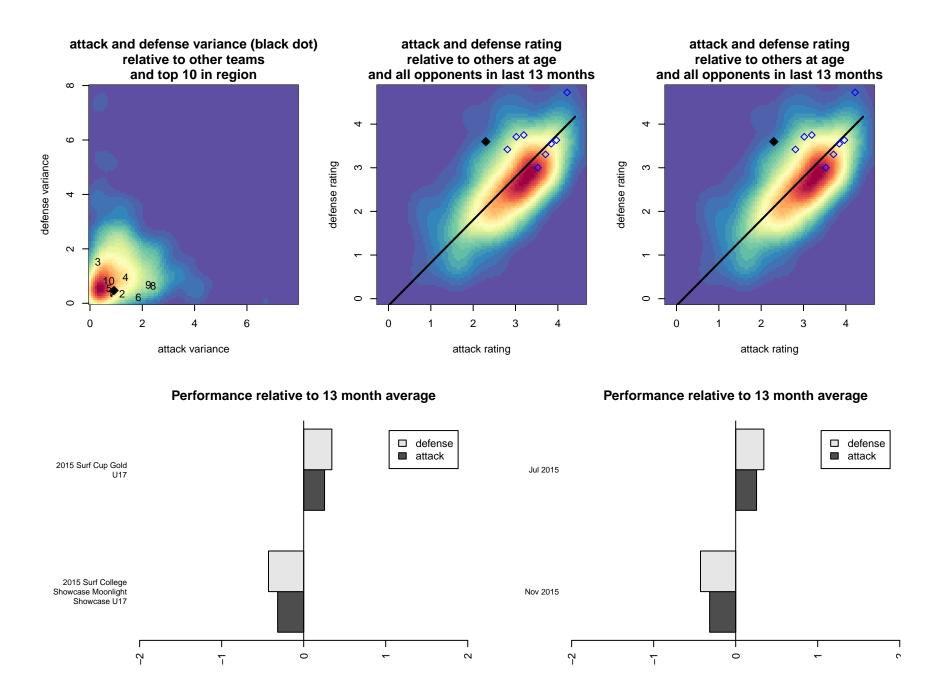
, CAN B98 total strength=1651 attack=9.96 defense=36.57 alt names used: EBU-BAY OAKS ROADRUNNERS 98 (CAN) EAST BAY OAKS ROADRUNNERS 98 (CAN) Venues played: 2015 Surf Cup Gold U17 2015 Surf College Showcase Moonlight Showc

Bay Oaks SC Roadrunners B98

Dots are actual minus expected GF (blue circles) and GA (red triangles).

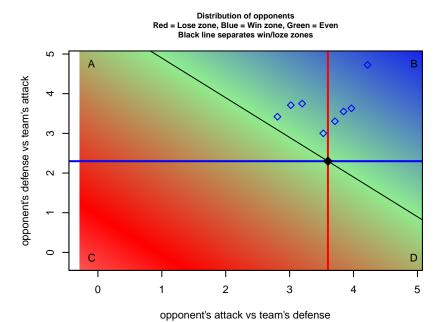
Blue line is smoothed change in attack strength. Red is smoothed change in defense strength.





average number of goals per game relative to expected

average number of goals per game relative to expected



olot. A=Neither has attack advantage, B=Opponent has both attack and defense advantage, C=Opponent has both attack and defense disadvantage, D=Both have

date	home		away		venue	pred.home	pred.away
2015-11-29	Bay Oaks SC Roadrunners B98	0	Sereno Southeast 99 Chelsea B98	3	2015 Surf College Showcase Moonlight Sho	0.11	1.65
2015–11–28	Bay Oaks SC Roadrunners B98	0	Dallas Texans Red B98	2	2015 Surf College Showcase Moonlight Sho	0.32	1.28
2015–11–28	PacNW Maroon B98	1	Bay Oaks SC Roadrunners B98	0	2015 Surf College Showcase Moonlight Sho	1.05	0.45
2015–11–27	Avalanche FC Apex 99 Black B98	0	Bay Oaks SC Roadrunners B98	0	2015 Surf College Showcase Moonlight Sho	0.31	0.40
2015-07-27	Bay Oaks SC Roadrunners B98	0	Crossfire Select Manao B98	1	2015 Surf Cup Gold U17	0.67	0.91
2015-07-26	Bay Oaks SC Roadrunners B98	3	Heat FC 99 A B98	0	2015 Surf Cup Gold U17	0.66	0.84
2015-07-26	Sereno 99 White B98	0	Bay Oaks SC Roadrunners B98	1	2015 Surf Cup Gold U17	0.46	0.37
2015-07-25	Bay Oaks SC Roadrunners B98	0	Crossfire Select Manao B98	1	2015 Surf Cup Gold U17	0.67	0.91
2015-07-25	Bay Oaks SC Roadrunners B98	0	Inter FC 99 Premier B98	0	2015 Surf Cup Gold U17	0.36	0.61